

FUH015 SERIES

Transfer and filtration portable unit

TECHNICAL SPECIFICATION

MAIN:	Flow Rate: 15 l/min Operating temperature: from 0 °C to +80 °C Fluid viscosity range: 10-220 cSt				
ELECTRIC:	Voltage: 230 V Frequency: 50 - 60 Hz Power consumption: 0.25 kW				
FRAME:	Dimensions L, W, H [mm]: 290 x 368 x 533 mm Dry Weight: 16 kg				
MATERIALS:	Base frame: Painted steel				
ELEMENT	tested according to ISO 11170, 2941, 2942, 2943, 3724, 3968,16889, 16908, 23181				
ELEMENT FILTER MEDIA:					



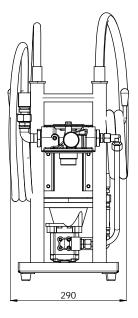
The unit is supplied complete with an Instruction and Maintenance Manual available on our website www.filtrec.com in the "Hydraulic Filter" section. The unit can be used by authorized operators who have read and understood all of its contents.

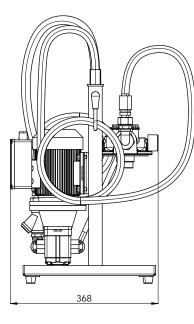
The FUH015 filtration unit is certified \mathbf{CE}

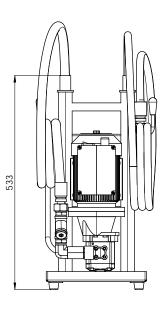




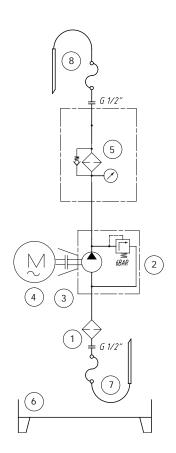
OVERALL DIMENSIONS







HYDRAULIC DIAGRAM



- 1 Suction filter "Y" 500 μ m
- 2 Gear pump with + pressure relief valve 6bar
- 3 Motor pump coupling
- 4 Motor
- 5 Filter
- 6 Base frame
- 7 Suction pipes in armorvin + lance L=2m
- 8 Delivery pipes in armorvin + lance L=2m



ORDERING INFORMATION FUH015

1.	2.	3.	4.	5.	6.	7.	8.			
FUH	015	Μ	G	0	В	S	0			
1. FILTER UNIT			F	UH						
2. MODEL				0	15	flow rat	e 15 l/m	n		
3. ELEC	TRIC MO	TOR		М		single phase electric motor, 230V 50-60Hz 0,25 KW				
4. PUM	P SIZE				G	gear pump with + pressure relief valve 6bar				
5. FILTE	R / ELEMI	ent size			0	1 x A120 - or - 1 x A121 - or- 1 x A150				
6. SEAL					В	NBR				
7. VERS	ON				S	standard version				
8. OPTION					0	standar	d option	*		
/#1						(1) ////	F00 ···			

(*) • With cloggin indicator, pressure gauge model MPB • Support frame with drip tray

• Suction filter "Y" 500 µm

• Suction and delivery pipes in armorvin + lance L=2m

• 2P+T industrial plug, L=2m

ORDERING INFORMATION SPARE ELEMENTS

1. 2. 3.

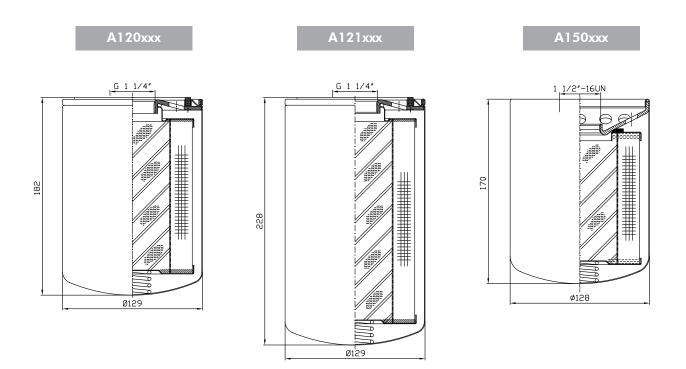
Δ1	20	G10
~ '	20	010

1. FILTER ELEMENT SERIES	A1		
2. FILTER SIZE	20-21	connection threads G 1 1/4"	-
	50	connection threads 1 1/2"-16 UN	-
3. FILTER MEDIA	G10	glassfiber $\beta_{12\mu m(c)} > 1.000$	AVAILABLE
	G25	glassfiber $\beta_{22\mu m(c)} > 1.000$	FILTER MEDIA
	C25	paper $\beta_{25\mu m(c)} > 2$	FOR
	CW25	paper $\beta_{25\mu m(c)} > 2$ + water absorbent	A120-A121
	G03	glassfiber $\beta_{5\mu m(c)} > 1.000$	_
	G06	glassfiber $\beta_{7\mu m(c)} > 1.000$	-
	G10	glassfiber $\beta_{12\mu m(c)} > 1.000$	
	G25	glassfiber $\beta_{22\mu m(c)} > 1.000$	
	GW03	glassfiber $\beta_{5\mu m(c)} > 1.000 + water absorbent$	AVAILABLE FILTER MEDIA
	GW06	glassfiber $\beta_{7\mu m(c)} > 1.000 + water absorbent$	FOR A150
	GW10	glassfiber $\beta_{12\mu m(c)} > 1.000 + water absorbent$	
	GW25	glassfiber $\beta_{22\mu m(c)} > 1.000 + water absorbent$	-
	C25	paper $\beta_{25\mu m(c)} > 2$	
	CW25	paper $\beta_{25\mu m(c)} > 2$ + water absorbent	

FILTER ELEMENT - Preferred models - For the complete range of elements available, refer to the FA1 series catalog for size 20 and 21, and catalog FAH-A150 for size 50.



OVERALL DIMENSIONS FILTER ELEMENT



USER TIPS

The filter element must be replaced when:

- 1. the oil transfer is completed (if used as oil transfer unit).
- 2. the target cleanliness class is reached (when used as off line filtration unit); more filter elements could be necessary to reach it, depending on the oil volume to be cleaned and from the initial contamination level.
- 3. the clogging indicator shows.
- 4. a different filter media is required. We recommend a fine filtration; filter elements for water removal available when needed.

The unit is supplied complete with an Instruction and Maintenance Manual available on our website www.filtrec.com in the "Hydraulic Filter" section. The unit can be used by authorized operators who have read and understood all of its contents.

